1. Stage I

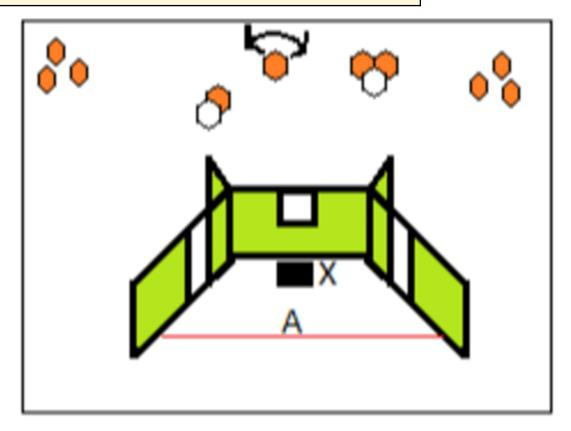




CoF	Comstock - Short	Points	25 p
Targets	2 paper, 1 plates, Total 3 targets	Min rounds	5
Firearm	Mini Rifle	Match-%	3.36%

Procedure	12 - 20m. Standing with back to targets, toes touching marks. Gun held at trail in weak hand(pointing down range) shoot targets from within shooting area.
Starting position	Gun loaded
Firearm ready condition	Gun loaded
Start on	Audible signal
Stop on	Last shot
Penalties	As per current edition of rules
Safety angles	90/90/90
Setup notes	Shootin Score It https://ehootreegreit.com 2025.07.07.02:26

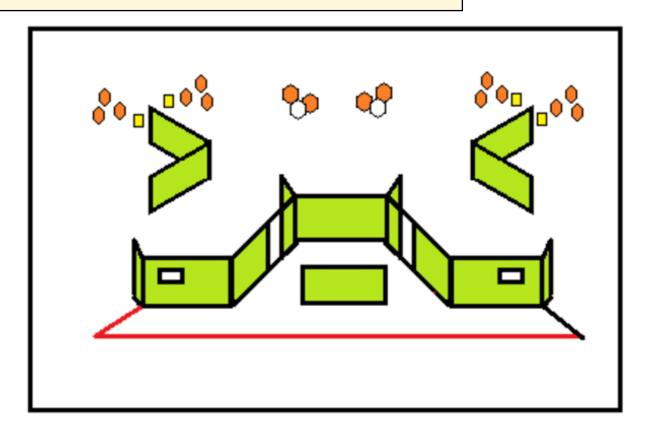
2. Stage II



CoF	Comstock - Medium	Points	100 p
Targets	10 paper, 2 no-shoot, Total 10 targets	Min rounds	20
Firearm	Mini Rifle	Match-%	13.42%

Procedure	Standing with heels touching marks, gun held in two hands at waist level. Shoot targets as they become visible from within the demarcated area. You must step on the stamp box which will activate a swing target which will remain in view.
Starting position	Gun loaded.
Firearm ready	
condition Start on	Audible signal
Stop on	Last shot
Penalties	As per current edition of rules
Safety angles	90/90/90
Setup notes	Chartle Coard It https://shaatraagarit.com. 2005 07 07 03 00

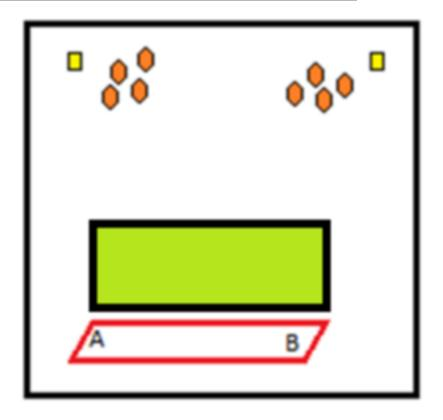
3. Stage III



CoF	Comstock - Long	Points	180 p
Targets	16 paper, 4 plates, 2 no-shoot, Total 20 targets	Min rounds	36
Firearm	Mini Rifle	Match-%	24.16%

Procedure	Standing upright anywhere in the shooting area. Gun held in two hands at waist level. Shoot targets as they become visible from within the shooting area.
Starting position	Gun loaded
Firearm ready condition	
Start on	Audible signal
Stop on	Last shot
Penalties	As per current edition of rules
Safety angles	90/90/90
Setup notes	Shootin Score It https://ehootreegrait.com 2025.07.07.02:26

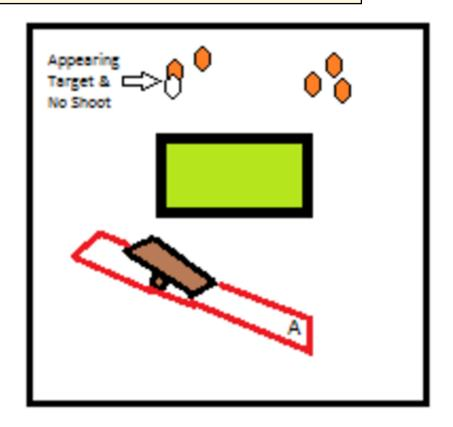
4. Stage IV



CoF	Comstock - Medium	Points	90 p
Targets	8 paper, 2 plates, Total 10 targets	Min rounds	18
Firearm	Mini Rifle	Match-%	12.08%

Procedure	Standing either end of shooting area, one foot touching mark, gun held in two hands at waist level. Shoot targets as they become visible from within the demarcated area.
Starting position	Gun loaded.
Firearm ready	
condition Start on	Audible signal
	-
Stop on	Last shot
Penalties	As per current edition of rules
Safety angles	90/90/90
Setup notes	Chaptin Coord to https://phapting.gov/ 2005 07 07 07 09 00

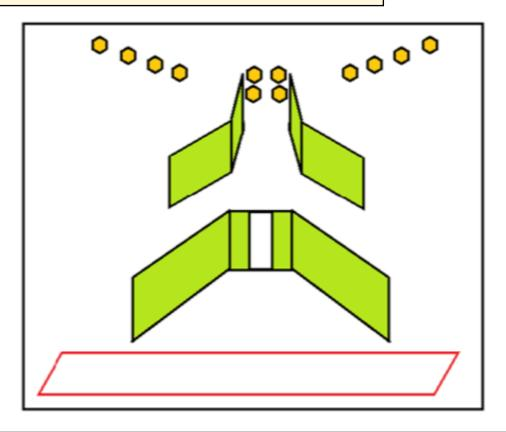
5. Stage V



CoF	Comstock - Short	Points	50 p
Targets	5 paper, 1 no-shoot, Total 5 targets	Min rounds	10
Firearm	Mini Rifle	Match-%	6.71%

Procedure	Standing upright with heels touching marks. Gun held in two hands at waist level. Shoot targets as they become visible from within shooting area. You must traverse over see saw which will activate appearing target and No Shoot.
Starting position	Gun loaded
Firearm ready	
condition Start on	Audible signal
Stop on	Last shot
Penalties	As per current edition of rules
Safety angles	90/90/90
Setup notes	Chaptin Coord to https://phapting.gov/ 2005 07 07 07 09 00

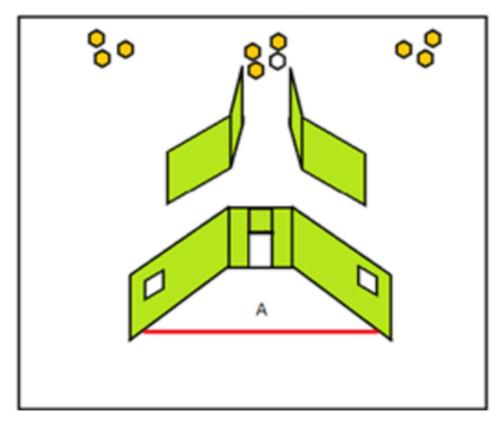
6. Stage VI



CoF	Comstock - Long	Points	120 p
Targets	12 paper, Total 12 targets	Min rounds	24
Firearm	Mini Rifle	Match-%	16.11%

Procedure	Standing upright anywhere within the shooting area. Gun held in two hands at waist level. Shoot targets as they become visible from within the shooting area.
Starting position	Gun loaded
Firearm ready	
condition Start on	Audible signal
Stop on	Last shot
Penalties	As per current edition of rules
Safety angles	90/90/90
Setup notes	


7. Stage VII



CoF	Comstock - Medium	Points	90 p
Targets	9 paper, 1 no-shoot, Total 9 targets	Min rounds	18
Firearm	Mini Rifle	Match-%	12.08%

Procedure	Standing with heels on mark. Gunheld in two hands at waist level. Shoot targets as they become visible from within the shooting area.
Starting position	Gun loaded
Firearm ready	
condition Start on	Audible signal
Stop on	Last shot
Penalties	As per current edition of rules
Safety angles	90/90/90
Setup notes	Chaptin Coord to https://chaptingoord.com. 2005 07 07 09 00

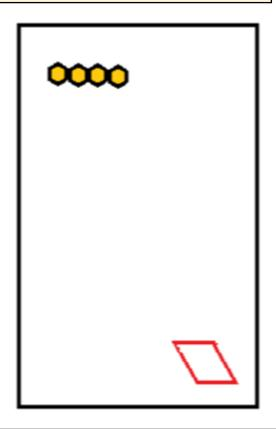
8. Stage VIII



CoF	Comstock - Short	Points	50 p
Targets	5 paper, 2 no-shoot, Total 5 targets	Min rounds	10
Firearm	Mini Rifle	Match-%	6.71%

Procedure	Standing upright in shooting area. Gun held in two hands at waist level. On audible start signal, shoot targets with one round only on each. Carry out a compulsory reload and shoot targets again with a minimum of 1 round on each.
Starting position	Gun loaded with empty chamber.
Firearm ready	
condition Start on	Audible signal
	-
Stop on	Last shot
Penalties	As per current edition of rules
Safety angles	90/90/90
Setup notes	Chaptin Coord to https://phapting.gov/ 2005 07 07 07 09 00

9. Stage IX



CoF	Comstock - Short	Points	40 p
Targets	4 paper, Total 4 targets	Min rounds	8
Firearm	Mini Rifle	Match-%	5.37%

Procedure	Standing upright with gun held at the trail in strong hand. Shoot targets from within the shooting area.
Starting position	Gun unloaded.
Firearm ready condition	
Start on	Audible signal
Stop on	Last shot
Penalties	As per current edition of rules
Safety angles	90/90/90
Setup notes	Shootin Score It https://ehootpoorgit.com 2025.07.07.02-26