



CoF	Comstock - Short	Points	60 p
Targets	4 paper, 1 popper, 3 plates, Total 8 targets	Min rounds	12
Firearm	Handgun, Handgun, Handgun, Handgun	Match-%	5.08%
Procedure			
Starting position	anywhere		
Firearm ready condition	Option 1		
Start on	Audible signal		
Stop on	Last shot		
Penalties	As per current edition of rules		
Safety angles	L/R		
Setup notes	Platesvinger skytes "at rest"		




	Handgun, Handgun, Handgun, Handgun, Handgun, Handgun,		
CoF	Handgun, Handgun, Handgun, Handgun, Handgun, Handgun, Comstock Medium, Handgun, Handgun, Handgun, Handgun, Handgun, Handgun, Handgun, Handgun, Handgun, Handgun,	Points	120 p
Targets	Handgun, Handgun, Handgun, Handgun, Handgun, Handgun, 10 paper, 2 popper, 2 plates, 7 otal 14 targets Handgun, Handgun, Handgun, Handgun, Handgun, Handgun,	Min rounds	24
Firearm	Handgun, Handgun, Handgun, Handgun, Handgun, Handgun,	Match-%	10.17%
	Handgun, Handgun, Handgun, Handgun, Handgun, Handgun,		
Procedure	Popper activates plate 1 and 2		
Starting position	anywhere		
Firearm ready condition	Option 1		
Start on	Audible signal		
Stop on	Last shot		
Penalties	As per current edition of rules		
Safety angles	L/R		
Setup notes	Platesvinger er med		

Handgun, Handgun, Handgun, Handgun, Handgun, Handgun,



CoF	Comstock - Short	Points	60 p	
Targets	5 paper, 2 popper, Total 7 targets	Min rounds	12	
Firearm	Handgun, Handgun, Handgun, Handgun	Match-%	5.08%	
Procedure	ure Shoot all targets from within fault lines. Popper 1 and 2 activates bobber			
Starting position	toes touching mark, Gun laying flat on either barrel, gunbarrel align	ned with marks,		
Firearm ready condition	Option 3			
Start on	Audible signal			
Stop on	Last shot			
Penalties	As per current edition of rules			
Safety angles	L/R			
Setup notes				



CoF	Comstock - Medium	Points	120 p
Targets	11 paper, 2 popper, Total 13 targets	Min rounds	24
Firearm	Handgun, Handgun, Handgun, Handgun	Match-%	10.17%
Procedure	Shoot all targets from within fault lines.popper 1 and 2 activates bo	obber	
Starting position	Heels touching mark		
Firearm ready condition	option 1		
Start on	Audible signal		
Stop on	Last shot		
Penalties	As per current edition of rules		
Safety angles	L/R		
Setup notes			

# 5. pling, pling, boom, pling

CoF	Comstock - Short	Points	60 p
Targets	2 popper, 10 plates, Total 12 targets	Min rounds	12
Firearm	Handgun, Handgun, Handgun, Handgun	Match-%	5.08%
Procedure			
Starting position	Heels touching forward mark in room		
Firearm ready condition	option 1		
Start on	Audible signal		
Stop on	Last shot		
Penalties	As per current edition of rules		
Safety angles	L/R		
Setup notes			

### 6. Round & round

CoF	Comstock - Long	Points	170 p
Targets	14 paper, 2 popper, 4 plates, 3 no-shoot, Total 20 targets	Min rounds	34
Firearm	Handgun, Handgun, Handgun	Match-%	14.41%
Procedure	Shoot all targets from within fault lines.		
Starting position	Heels touching rearward mark in room		
Firearm ready condition	option 1		
Start on	Audible signal		
Stop on	Last shot		
Penalties	As per current edition of rules		
Safety angles	L/R		
Setup notes	6 plater legged ned		



CoF	Comstock - Medium	Points	120 p
Targets	10 paper, 2 popper, 2 plates, Total 14 targets	Min rounds	24
Firearm	Handgun, Handgun, Handgun	Match-%	10.17%
Procedure	Shoot all targets from demarked area		
Starting position	Anywere inside demarked area		
Firearm ready condition	Option 1		
Start on	Audible signal		
Stop on	Last shot		
Penalties	As per current edition of rules		
Safety angles	L/R 90°		
Setup notes	Bobber settes til usynlig for denne stagen med andre pinner uten v	wire	



CoF	Comstock - Short	Points	60 p
Targets	4 paper, 2 popper, 2 plates, Total 8 targets	Min rounds	12
Firearm	Handgun, Handgun, Handgun, Handgun	Match-%	5.08%
Procedure	Shoot all targets from demarked area. Popper 1 activates bobber	1, popper 2 activates	s bobber 2.
Starting position	Anywere inside demarked area		
Firearm ready condition	Option 1		
Start on	Audible signal		
Stop on	Last shot		
Penalties	As per current edition of rules		
Safety angles	L/R 90°		
Setup notes			



	Comstock - Medium	Delinte	400 -
CoF		Points	120 p
Targets	9 paper, 6 popper, Total 15 targets Handgun, Handgun, Handgun, Handgun, Handgun, Handgun,	Min rounds	24
Firearm	Handgun, Handgun, Handgun, Handgun, Handgun, Handgun,	Match-%	10.17%
	Handgun, Handgun, Handgun, Handgun		
Procedure	Shoot t1 to t5 before leaving area a		
Starting position	Heels touching blue mark		
Firearm ready condition	Option 1		
Start on	Audible signal		
Stop on	Last shot		
Penalties	As per current edition of rules		
Safety angles	L/R 90°		
Setup notes	Alle skiver brukes på denne stagen		

10.

CoF	Comstock - Short	Points	60 p
Targets	4 paper, 4 popper, Total 8 targets	Min rounds	12
Firearm	Handgun, Handgun, Handgun	Match-%	5.08%
Procedure	Shoot all targets from demarked area.		
Starting position	Anywere inside demarked area		
Firearm ready condition	Option 3		
Start on	Audible signal		
Stop on	Last shot		
Penalties	As per current edition of rules		
Safety angles	L/R 90°		
Setup notes	Legg ned begge poppere foran skive		

11.

CoF	Comstock - Long	Points	170 p
Targets	15 paper, 4 popper, Total 19 targets	Min rounds	34
Firearm	Handgun, Handgun, Handgun, Handgun	Match-%	14.41%
Procedure	Shoot all targets from demarked area. Popper 1 and 2 must be Sh shot before 2nd fault line	oot before first fault	line in door. T9 and t10 must be
Starting position	Toes touching red lineAs demonstrated by RO		
Firearm ready condition	Option 1		
Start on	Audible signal		
Stop on	Last shot		
Penalties	As per current edition of rules		
Safety angles	L/R 90°		
Setup notes	Bobbere og svinger skytes som "at rest"		

12.

CoF	Comstock - Short	Points	60 p
Targets	5 paper, 2 popper, Total 7 targets	Min rounds	12
Firearm	Handgun, Handgun, Handgun, Handgun	Match-%	5.08%
Procedure	Shoot all targets from demarked area. Popper 1 activates bobber a	and svinger. Popper	2 activates svinger and bobber.
Starting position	Anywere inside demarked area		
Firearm ready condition	Option 1		
Start on	Audible signal		
Stop on	Last shot		
Penalties	As per current edition of rules		
Safety angles	L/R 90°		
Setup notes			