
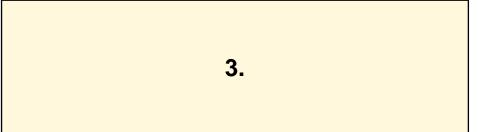



CoF	Comstock - Medium	Points	80 p
Targets	8 paper, 2 no-shoot, Total 8 targets	Min rounds	16
Firearm	Handgun	Match-%	19.75%
Procedure	On signal engage all targets from within demarcated area. Target line.	T1-T4 must be enga	ged before passing first fault
Starting position	Standing relaxed in red square		
Firearm ready condition	Gun loaded & holstered		
Start on	Audible signal		
Stop on	Last shot		
Penalties	As per current edition of rules		
Safety angles	L/R		
Setup notes			



CoF	Comstock - Short	Points	60 p
Targets	5 paper, 2 plates, 2 no-shoot, Total 7 targets	Min rounds	12
Firearm	Handgun	Match-%	14.81%
Procedure	On signal engage all targets from within demarcated area. Pulling wire active bobber		
Starting position	Standing relaxed in yellow square		
Firearm ready condition	Gun loaded & holstered		
Start on	Audible signal		
Stop on	Last shot		
Penalties	As per current edition of rules		
Safety angles	L/R		
Setup notes			



CoF	Comstock - Medium	Points	105 p
Targets	8 paper, 4 popper, 1 plates, 2 no-shoot, Total 13 targets	Min rounds	21
Firearm	Handgun	Match-%	25.93%
Procedure	On signal engage all targets from within demarcated area. Target T1-T2 must be engaged before passing first fault line. Plate release drop turner Popper P1-P2 must be engaged before passing second fault line. Target T3-T4 must be engaged before passing third fault line. Popper P3 & target T5-T6 must be engaged before passing fourth fault line.		
Starting position	Standing relaxed in red square		
Firearm ready condition	Gun unloaded & holstered with empty hamberchs		
Start on	Audible signal		
Stop on	Last shot		
Penalties	As per current edition of rules		
Safety angles	L/R		
Setup notes			



CoF	Comstock - Long	Points	160 p
Targets	14 paper, 4 popper, 1 no-shoot, Total 18 targets	Min rounds	32
Firearm	Handgun	Match-%	39.51%
Procedure	On signal engage all targets from within demarcated area. Popper P1-P2 & target T1-T3 must be engaged before passing first fault line. Target T4 must be engaged before passing second fault line. Target T5-T6 must be engaged before passing third fault line.		
Starting position	Anywhere on right side of first fault line		
Firearm ready condition	Gun loaded & holstered		
Start on	Audible signal		
Stop on	Last shot		
Penalties	As per current edition of rules		
Safety angles	L/R		
Setup notes			