
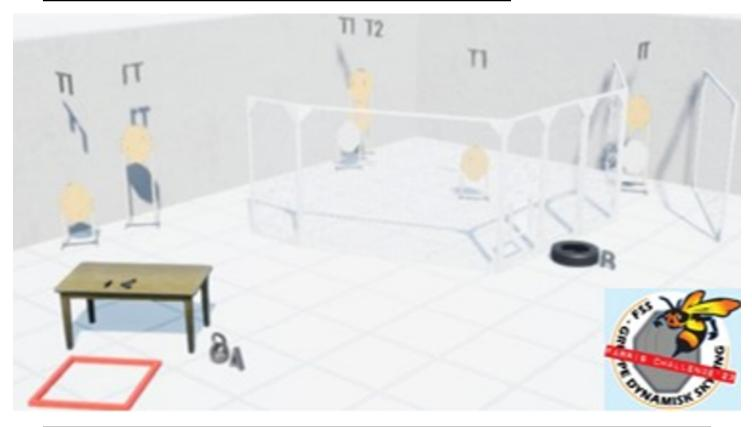
1. Stage 1 på bane 5



| CoF | Comstock - Medium | Points | 120 p |
|---------|--|------------|--------|
| Targets | 12 paper, 3 no-shoot, Total 12 targets | Min rounds | 24 |
| Firearm | Handgun | Match-% | 18.75% |

| Procedure | On signal engage all targets from within demarcated area |
|----------------------------|--|
| Starting position | Standing with both hands on barrel as demonstrated by RO |
| Firearm ready condition | Gun loaded and holstered |
| Start on | Audible signal |
| Stop on | Last shot |
| Penalties | As per current edition of rules |
| Safety angles | L is 90 degree angle and R as marked with red and white ribbon |
| Setup notes | |


2. Stage 2 på bane 5



| CoF | Comstock - Short | Points | 60 p |
|---------|--------------------------------------|------------|-------|
| Targets | 6 paper, 2 no-shoot, Total 6 targets | Min rounds | 12 |
| Firearm | Handgun | Match-% | 9.38% |

| Procedure | On signal engage all targets. The kettlebell must be moved from position A to position B during the course of fire. Kettlebell must be at position B before last shot. |
|----------------------------|---|
| Starting position | Standing behind the table as demonstrated by RO |
| Firearm ready condition | Gun unloaded on table. Slide or cylinder in closed position. |
| Start on | Audible signal |
| Stop on | Last shot |
| Penalties | As per current edition of rules |
| Safety angles | L and R as marked with red and white ribbon |
| Setup notes | |

3. Stage 3 på bane 10



| CoF | Comstock - Medium | Points | 120 p |
|-------------------------|--|------------|--------|
| Targets | 11 paper, 2 popper, 7 no-shoot, Total 13 targets | Min rounds | 24 |
| Firearm | Handgun | Match-% | 18.75% |
| | | | |
| Procedure | On signal engage all targets from within demarcated area | | |
| Starting position | Heels touching mark on concrete, as demonstrated by RO | | |
| Firearm ready condition | Gun loaded and holstered | | |
| Start on | Audible signal | | |
| Stop on | Last shot | | |
| Penalties | As per current edition of rules | | |
| Safety angles | L and R as marked with red and white ribbon | | |
| Setup notes | | | |

4. Stage 4 på bane 11

No image

| CoF | Comstock - Medium | Points | 120 p |
|----------------------------|--|------------|--------|
| Targets | 9 paper, 6 popper, Total 15 targets | Min rounds | 24 |
| Firearm | Handgun | Match-% | 18.75% |
| | | | |
| Procedure | On signal engage all targets from within box B | | |
| Starting position | Anywhere within box A | | |
| Firearm ready condition | Gun loaded and holstered | | |
| Start on | Audible signal | | |
| Stop on | Last shot | | |
| Penalties | As per current edition of rules | | |
| Safety angles | L is 90 degree angle and R as marked with red and white ribbon | | |
| Setup notes | | | |


5. Stage 5 på bane 11



| CoF | Comstock - Short | Points | 60 p |
|---------|--------------------------|------------|-------|
| Targets | 6 paper, Total 6 targets | Min rounds | 12 |
| Firearm | Handgun | Match-% | 9.38% |

| Procedure | On signal engage all targets from within demarcated area |
|----------------------------|--|
| Starting position | Anywhere within demarcated area |
| Firearm ready condition | Gun loaded and holstered |
| Start on | Audible signal |
| Stop on | Last shot |
| Penalties | As per current edition of rules |
| Safety angles | L and R as marked with red and white ribbon |
| Setup notes | |

6. Stage 6 på bane 12



| CoF | Comstock - Long | Points | 160 p | |
|-------------------------|--|------------|--------|--|
| | 14 paper, 2 popper, 2 plates, 5 no-shoot, Total 18 targets | | • | |
| Targets | 14 paper, 2 popper, 2 plates, 3 no-shout, Total To targets | Min rounds | 32 | |
| Firearm | Handgun | Match-% | 25.00% | |
| Procedure | On signal engage all targets from within demarcated area after entering the demarcated area using the door chosen by the shooter | | | |
| Starting position | Standing behind red or blue door. Hands touching mark as demostrated by RO | | | |
| Firearm ready condition | Gun loaded and holstered | | | |
| Start on | Audible signal | | | |
| Stop on | Last shot | | | |
| Penalties | As per current edition of rules | | | |
| Safety angles | L and R as marked with red and white ribbon | | | |
| Setup notes | | | | |