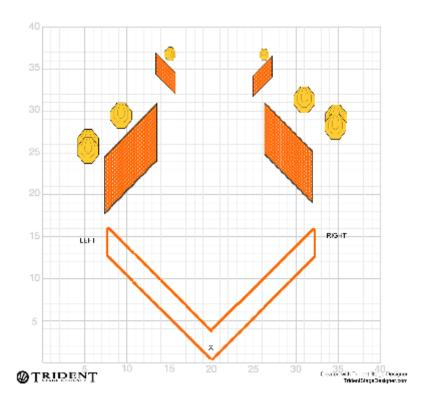
## 1. stage one

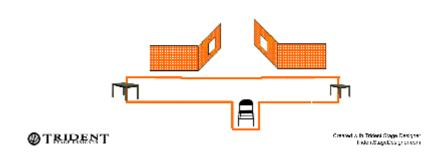


CoF	Comstock - Medium	Points	80 p
Targets	8 paper, 2 no-shoot, Total 8 targets	Min rounds	16
Firearm	Rifle	Match-%	14.68%

Procedure	Standinr relaxed on X with rifle hold in both hands as appendix E1 facing downrange, engage all targets as they become visible from within the demarked area
Starting position	start on mark X
Firearm ready condition	option 2
Start on	Audible signal
Stop on	Last shot
Penalties	As per current edition of rules
Safety angles	L/R red sticks
Setup notes	Shootin Score It https://ehootnecoreit.com 2025-08-25-04-20

## 2. stage two

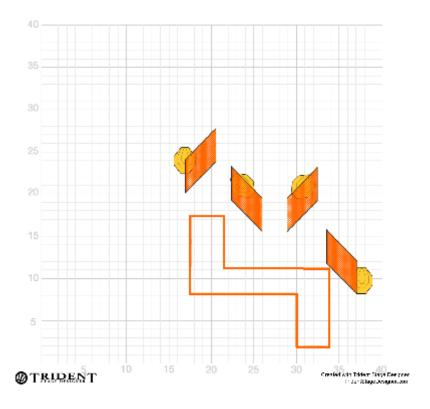




CoF	Comstock - Medium	Points	60 p
Targets	6 paper, 1 no-shoot, Total 6 targets	Min rounds	12
Firearm	Rifle	Match-%	11.01%

Procedure	sitting relaxed on chair with both hands resting on knees, rifle laying on one table unloaded and all magazine to be used on the oposite table. engange all targets as they become visible from within the demarked area.
Starting position	sitting relaxed og chair both hands resting on knees
Firearm ready condition	option 3
Start on	Audible signal
Stop on	Last shot
Penalties	As per current edition of rules
Safety angles	L/R red sticks
Setup notes	Shootin Soore It https://ehootagoorgit.com 2025 09 25 04:20

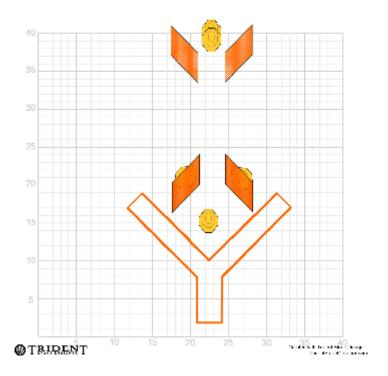
# 3. stage three



CoF	Comstock - Short	Points	40 p
Targets	4 paper, Total 4 targets	Min rounds	8
Firearm	Rifle	Match-%	7.34%

Procedure	standing relaxed with the rifle in both hands as apendix E1 , facing downrange.engage all targets as they become visible from within the demarked area
Starting position	star enywhere within the demakrked area
Firearm ready condition	option 1
Start on	Audible signal
Stop on	Last shot
Penalties	As per current edition of rules
Safety angles	L/R red sticks
Setup notes	Chaptin Court It https://shapting.gov/ 2005 00 05 04:00

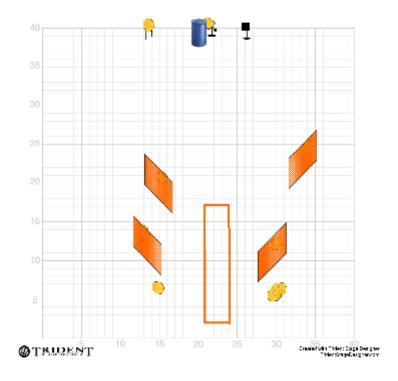
# 4. stage four



CoF	Comstock - Short	Points	50 p
Targets	5 paper, Total 5 targets	Min rounds	10
Firearm	Rifle	Match-%	9.17%

Procedure	standing relaxed with rifle in both hands as apendix E1, facing downrange engage all targets as they become visible from within the demarked area
Starting position	start enywhere within the demarke area
Firearm ready condition	option 1
Start on	Audible signal
Stop on	Last shot
Penalties	As per current edition of rules
Safety angles	L/R red sticks
Setup notes	Shootin Soore It https://ehootroopreit.com 2025.09.25.04:20

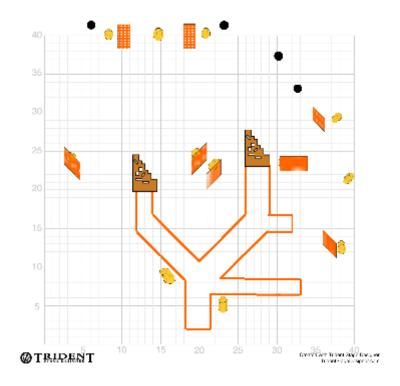
# 5. stage five



CoF	Comstock - Long	Points	115 p
Targets	11 paper, 1 plates, 3 no-shoot, Total 12 targets	Min rounds	23
Firearm	Rifle	Match-%	21.10%

Procedure	stand relaxed with rifle held in both hands as shown in appendix E1, facing downrange, engage all targets as they become visible within the demarked area
Starting position	start in box A
Firearm ready condition	option 1
Start on	Audible signal
Stop on	Last shot
Penalties	As per current edition of rules
Safety angles	L/R red sticks
Setup notes	Chaptin Cours It https://shaptingspii.com. 2005.00.05.04.00

# 6. stage six



CoF	Comstock - Long	Points	200 p
Targets	18 paper, 4 plates, 6 no-shoot, Total 22 targets	Min rounds	40
Firearm	Rifle	Match-%	36.70%

Procedure	stand relaxed with rifle held in both hands as shown in appendix E1, facing downrange, engage all targets when they become visible within the demarked area
Starting position	start in box A
Firearm ready condition	option 1
Start on	Audible signal
Stop on	Last shot
Penalties	As per current edition of rules
Safety angles	L/R red sticks
Setup notes	Chaptin Court It https://shapting.gov/ 2005 00 05 04:00