
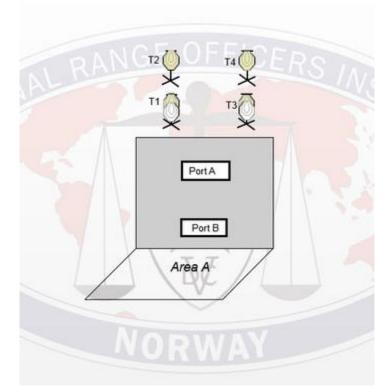
1. Stage 1 - Short course



CoF	Comstock - Short	Points	40 p
Targets	4 paper, 2 no-shoot, Total 4 targets	Min rounds	8
Firearm	Handgun	Match-%	11.76%
Procedure	On signal engage all targets through "port B".		
Starting position	Sitting in chair. Gun loaded & holstered		
Firearm ready condition			
Start on	Audible signal		
Stop on	Last shot		
Penalties	As per current edition of rules		
Safety angles	L/R		
Setup notes			

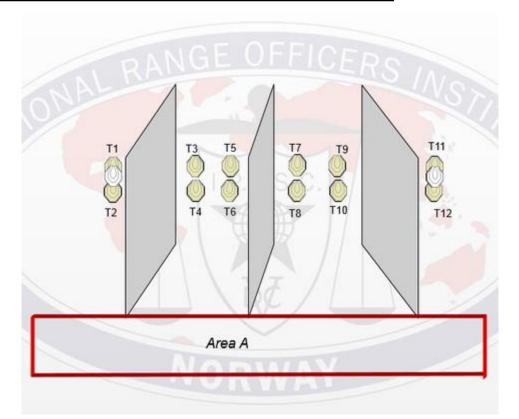
2. Stage 2 - Short course



CoF	Comstock - Short	Points	40 p
Targets	4 paper, 2 no-shoot, Total 4 targets	Min rounds	8
Firearm	Handgun	Match-%	11.76%
Procedure	On signal engage all targets through "port A" with strong hand only	y.	
Starting position	Standing relaxed anywhere within designated area. Gun loaded & holstered		
Firearm ready			
condition			
Start on	Audible signal		
Stop on	Last shot		
Penalties	As per current edition of rules		
Safety angles	L/R		
Setup notes			

Shoot'n Score It https://shootnscoreit.com -- 2025-08-25 09:57

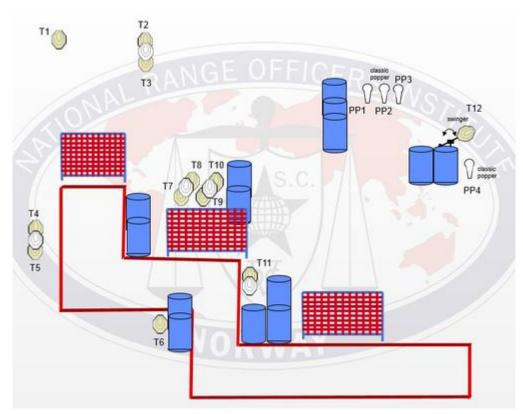
3. Stage 3 - Medium course



CoF	Comstock - Medium	Points	120 p
Targets	12 paper, 2 no-shoot, Total 12 targets	Min rounds	24
Firearm	Handgun	Match-%	35.29%
Procedure	On signal engage all targets from within designated area.		
Starting position	Standing relaxed anywhere within designated area. Gun loaded & holstered		
Firearm ready condition			
Start on	Audible signal		
Stop on	Last shot		
Penalties	As per current edition of rules		
Safety angles	L/R		
Setup notes			
Shoot'n Score It https://shootnecoreit.com 2025-08-25 00:57			

Shoot'n Score It https://shootnscoreit.com -- 2025-08-25 09:57

4. Stage 4 - Long course



CoF	Comstock - Long	Points	140 p
Targets	12 paper, 4 popper, 5 no-shoot, Total 16 targets	Min rounds	28
Firearm	Handgun	Match-%	41.18%
Procedure	e On signal engage all targets from within designated area.		
Starting position	Standing relaxed anywhere within designated area. Gun loaded & holstered		
Firearm ready condition			
Start on	Audible signal		
Stop on	Last shot		

Penalties
As per current edition of rules

Safety angles
L/R

Setup notes
Image: Comparison of the setup of the setu