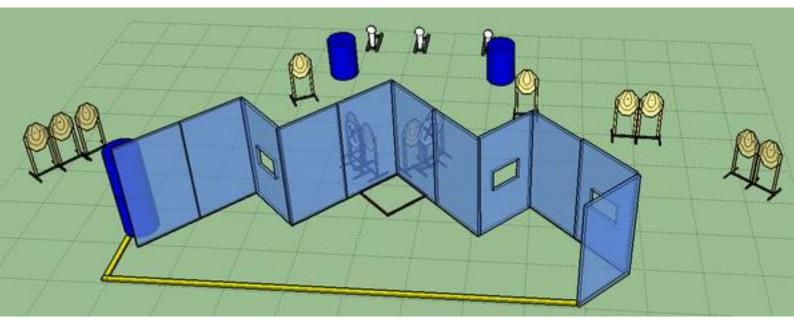


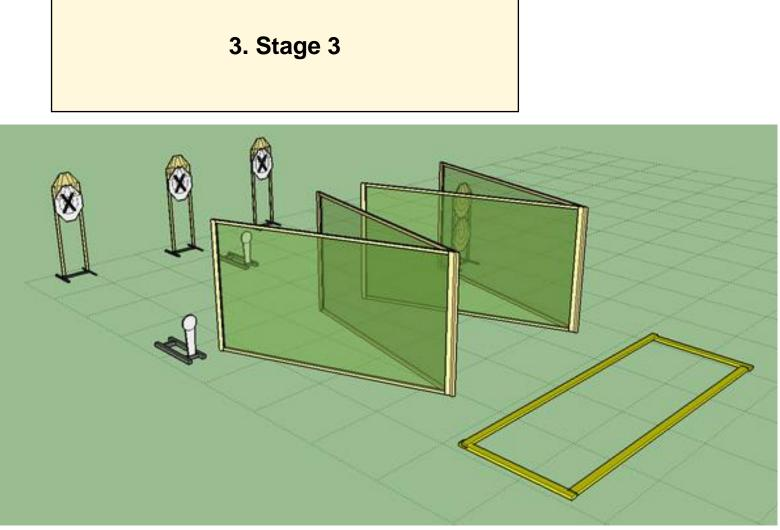
CoF	Comstock - Long	Points	160 p
Targets	14 paper, 4 popper, 5 no-shoot, Total 18 targets	Min rounds	32
Firearm	Action Air	Match-%	26.45%
Procedure	Stading relaxed in the box, facing downrange. On signal shoot all	targets as they beco	me visible
Starting position	Gun loaded & holstered		
Firearm ready condition			
Start on	Audible signal		
Stop on	Last shot		
Penalties	As per current edition of rules		
Safety angles	L/R		
Setup notes			

Shoot'n Score It https://shootnscoreit.com -- 2025-06-17 22:48

## 2. Stage 2

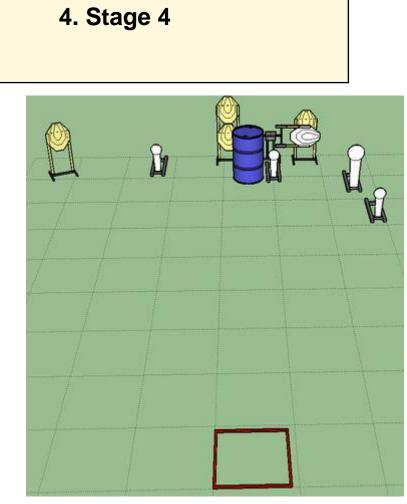


CoF	Comstock - Long	Points	145 p
Targets	13 paper, 3 popper, 2 no-shoot, Total 16 targets	Min rounds	29
Firearm	Action Air	Match-%	23.97%
Procedure	Standing relaxed at the mark facing downrange. On signal shoot a	III targets as they be	come visible. All steel must fall.
Starting position	Gun unloaded & holstered		
Firearm ready condition			
Start on	Audible signal		
Stop on	Last shot		
Penalties	As per current edition of rules		
Safety angles	L/R		
Setup notes			



CoF	Comstock - Short	Points	60 p
Targets	5 paper, 2 popper, 3 no-shoot, Total 7 targets	Min rounds	12
Firearm	Action Air	Match-%	9.92%
Procedure	Standing relaxed anywhere in the demarcated area, facing downra become visible. Alle steel must fall	ange. On the audible	e signal shoot all targets as they
Starting position	Gun loaded & holstered		
Firearm ready			
condition			
Start on	Audible signal		
Stop on	Last shot		
Penalties	As per current edition of rules		
Safety angles	L/R		
Setup notes	Shaat'n Saara It https://abactagagrait.com _ 2025.06.47.22:49		

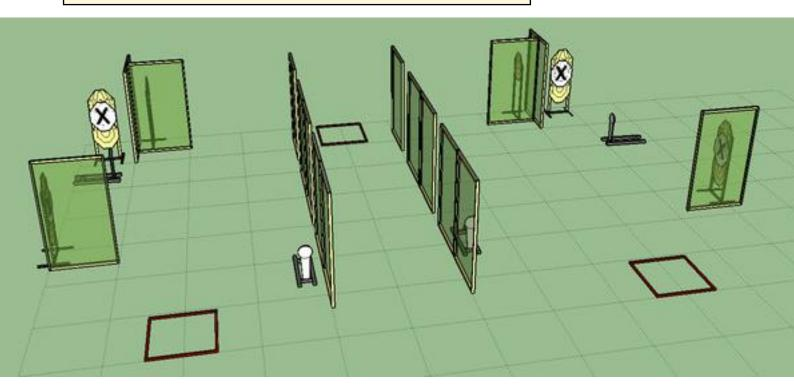
Shoot'n Score It https://shootnscoreit.com -- 2025-06-17 22:48



CoF	Comstock - Short	Points	60 p
Targets	4 paper, 4 popper, Total 8 targets	Min rounds	12
Firearm	Action Air	Match-%	9.92%

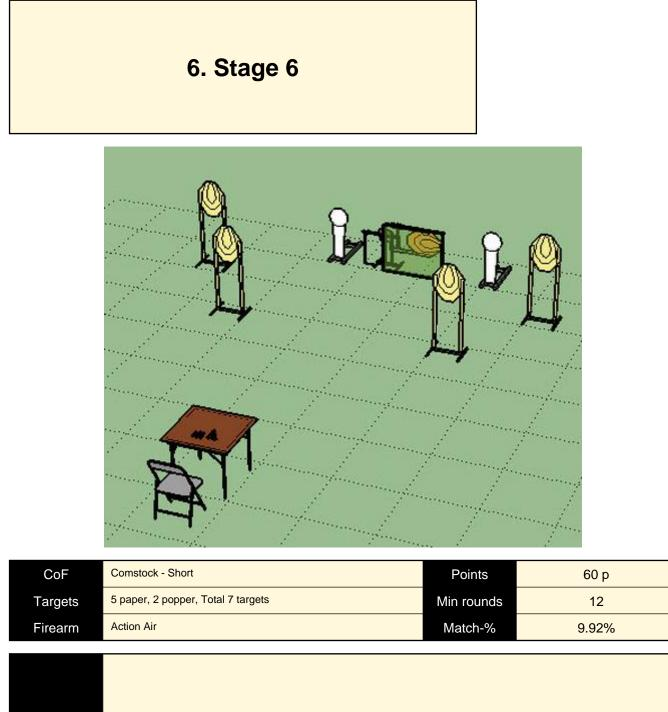
Procedure	Standing relaxed in the box, facing downrange. On the audible signal shoot all targets as they become visible. Popper T1 will activate the moving target
Starting position	Gun loaded & holstered
Firearm ready condition	
Start on	Audible signal
Stop on	Last shot
Penalties	As per current edition of rules
Safety angles	L/R
Setup notes	

## 5. Stage 5



CoF	Comstock - Medium	Points	120 p
Targets	10 paper, 4 popper, 4 no-shoot, Total 14 targets	Min rounds	24
Firearm	Action Air	Match-%	19.83%

Procedure	Standing relaxed in the uprange startbox, facing uprange. On signal shoot all targets as they become visible. Visible targets on the left side must be shot from the left box, Visible targets on the right site must be shot from the right box. All steel must fall.
Starting position	Gun loaded & holstered
Firearm ready	
condition	
Start on	Audible signal
Stop on	Last shot
Penalties	As per current edition of rules
Safety angles	L/R
Setup notes	



Procedure Sitting at the chair, hands on knees, shooters back againt the back of the chair. Gun unloaded with all magazines to be used on the mark at the table. Gun and magazines covered by the magic towel On the audible signal shoot all targets as they become visible. Popper T1 will activate the moving target. All steel must fall

Starting position	Gun unloaded with all magazines at the table
Firearm ready	
condition	
Start on	Audible signal
Stop on	Last shot
Penalties	As per current edition of rules
Safety angles	L/R
Setup notes	