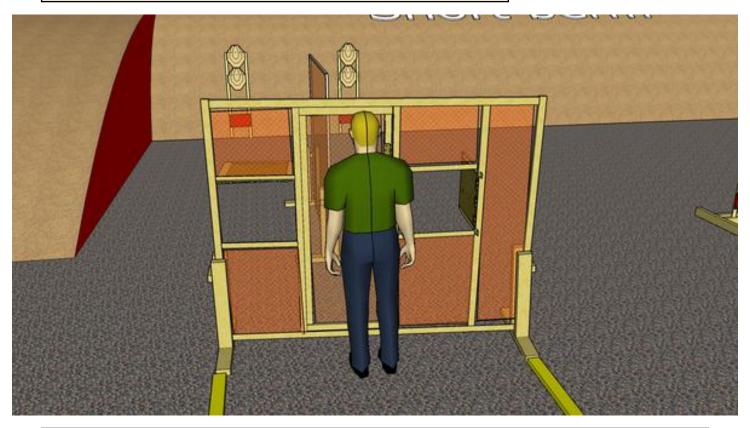

1. Dip and open



CoF	Comstock - Short	Points	40 p
Targets	4 paper, Total 4 targets	Min rounds	8
Firearm	Handgun	Match-%	11.43%

Procedure	On start signal engage all targets as they become visible within the demarcated area All shots must be fired through window-apertures
Starting position	Gun loaded & holstered
Firearm ready	
condition Start on	Audible signal
Stop on	Last shot
Penalties	As per current edition of rules
Safety angles	Left, tape end of building, right 90 degrees, vertical top of berm + 2 meters
Setup notes	Chartle Coard It https://chartreservit.com. 2005 00 00 44 54

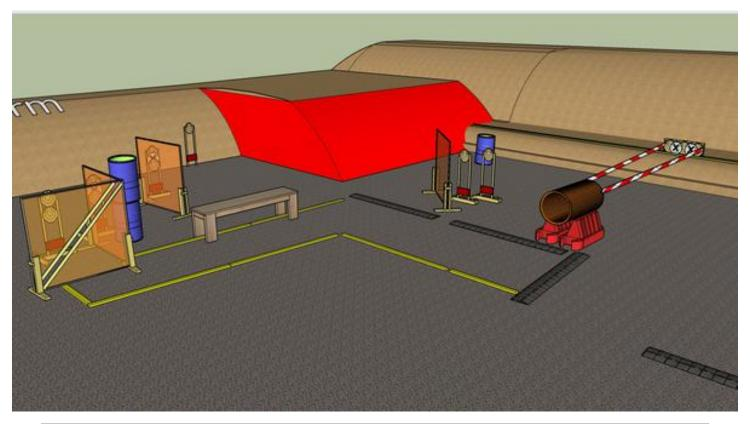
2. Dip and open, worst hand



CoF	Comstock - Short	Points	40 p
Targets	4 paper, Total 4 targets	Min rounds	8
Firearm	Handgun	Match-%	11.43%

Procedure	On start signal engage all targets as they become visible within the demarcated area All shots must be fired through windows apertures with worst hand only
Starting position	Gun loaded & holstered
Firearm ready	
condition Start on	Audible signal
Stop on	Last shot
Penalties	As per current edition of rules
Safety angles	Left, tape end of building, right 90 degrees, vertical top of berm + 2 meters
Setup notes	Chartle Coard It https://chartreservit.com. 2005 00 00 44 54

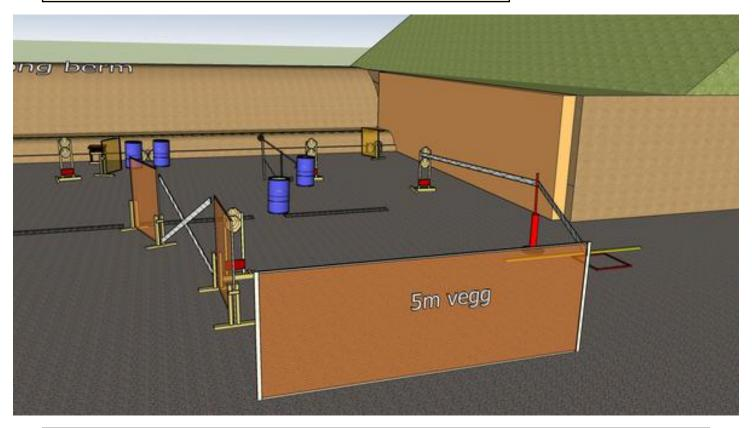
3. In between and through



CoF	Comstock - Long	Points	130 p
Targets	13 paper, 4 no-shoot, Total 13 targets	Min rounds	26
Firearm	Handgun	Match-%	37.14%

Procedure	On start signal engage all targets as they become visible within the demarcated area
Starting position	Gun loaded & holstered
Firearm ready condition	
Start on	Audible signal
Stop on	Last shot
Penalties	As per current edition of rules
Safety angles	Left, tape end of building, right 90 degrees when facing long berm, vertical top of berm + 2 meters
Setup notes	Shootin Score It https://ehootreegrait.com 2025.09.26.11:54

4. Round and round



CoF	Comstock - Long	Points	140 p
Targets	13 paper, 2 plates, Total 15 targets	Min rounds	28
Firearm	Handgun	Match-%	40.00%

Procedure	On start signal engage all targets as they become visible within the demarcated area Red and white tape = wall extending to infinity
Starting position	Gun loaded & holstered
Firearm ready	
condition Start on	Audible signal
Stop on	Last shot
Penalties	As per current edition of rules
Safety angles	Left, and right 90 degrees when facing long berm, vertical top of berm + 2 meters
Setup notes	Chartle Coard It https://chartreservit.com. 2005 00 00 44 54