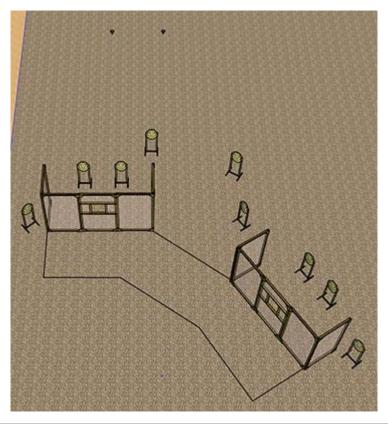
1. Talossa ja puutarhassa

No image

CoF	Comstock - Long	Points	140 p
Targets	14 paper, 4 no-shoot, Total 14 targets	Min rounds	28
Firearm	Handgun	Match-%	29.17%

Procedure	Note for PCC, rule 15: only weak hand is required to touch the wall
Starting position	Hands touching the wall at marked locations
Firearm ready condition	Gun loaded & holstered
Start on	Audible signal
Stop on	Last shot
Penalties	As per current edition of rules
Safety angles	L/R
Setup notes	

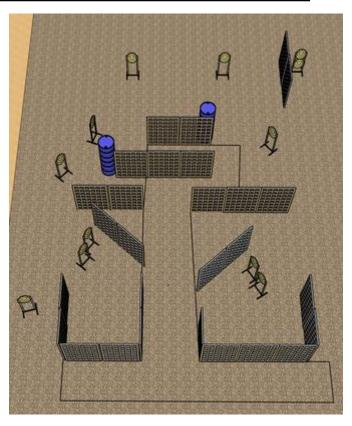
2. Aitan sivut



CoF	Comstock - Medium	Points	100 p
Targets	9 paper, 2 plates, 4 no-shoot, Total 11 targets	Min rounds	20
Firearm	Handgun	Match-%	20.83%

Procedure	
Starting position	
Firearm ready condition	Gun loaded & holstered
Start on	Audible signal
Stop on	Last shot
Penalties	As per current edition of rules
Safety angles	L/R
Setup notes	

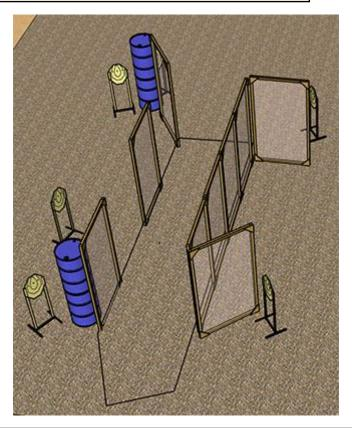
3. Kuja



CoF	Comstock - Medium	Points	120 p
Targets	12 paper, 3 no-shoot, Total 12 targets	Min rounds	24
Firearm	Handgun	Match-%	25.00%

Procedure	
Starting position	
Firearm ready condition	Gun loaded & holstered
Start on	Audible signal
Stop on	Last shot
Penalties	As per current edition of rules
Safety angles	L/R
Setup notes	Chartle Coard It https://shartreespit.com. 2005.00.05.04.00

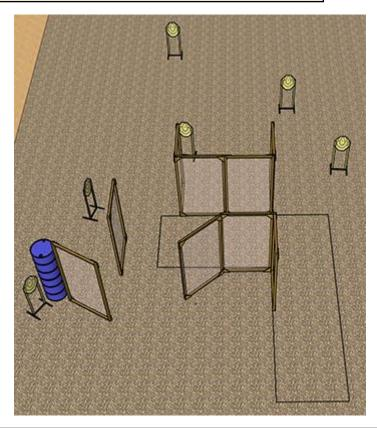
4. Lähityö



CoF	Comstock - Short	Points	60 p
Targets	6 paper, 1 no-shoot, Total 6 targets	Min rounds	12
Firearm	Handgun	Match-%	12.50%

Procedure	Weak hand only. Note for PCC, rule 14: the PCC is to be shouldered on the weak hand side, trigger pulled with the weak hand. Both hands may be on the gun
Starting position	
Firearm ready condition	Gun loaded & holstered
Start on	Audible signal
Stop on	Last shot
Penalties	As per current edition of rules
Safety angles	L/R
Setup notes	Chaptin Coars It https://shaatraaarsit.com 2005 00 05 04:00

5. Etätyö



CoF	Comstock - Short	Points	60 p
Targets	6 paper, 1 no-shoot, Total 6 targets	Min rounds	12
Firearm	Handgun	Match-%	12.50%

Procedure	Strong hand only. Note for PCC, rule 14: the PCC is to be shouldered on the weak hand side, trigger pulled with the weak hand. Both hands may be on the gun
Starting position	
Firearm ready condition	Gun loaded & holstered
Start on	Audible signal
Stop on	Last shot
Penalties	As per current edition of rules
Safety angles	L/R
Setup notes	Chaptin Cours It https://shagtaggarit.com. 2005 00 05 04:00