




CoF	Comstock - Medium	Points	60 p
Targets	6 paper, 1 no-shoot, Total 6 targets	Min rounds	12
Firearm	Mini Rifle	Match-%	6.32%
Procedure	Shoot all targets, red and blue marked targets must be engaged fr	om the color coded	positions
Starting position	Standing on release plate, all magasinets to be used on barrels		
Firearm ready condition	Option 3		
Start on	Audible signal		
Stop on	Last shot		
Penalties	As per current edition of rules		
Safety angles	L/R		
Setup notes	Release plate activates pendling targets. Steel ns. 1/3 size targets	white. Rest faultline	e not inn used on this stage




CoF	Comstock - Medium	Points	80 p
Targets	8 paper, 1 no-shoot, Total 8 targets	Min rounds	16
Firearm	Mini Rifle	Match-%	8.42%
Procedure	Shoot all targets from place marked with same colour as targets from place marked with same colour as targets from the same colour as targets from targe	om behind faultline	
Starting position	Anyhwere		
Firearm ready condition	Option 2		
Start on	Audible signal		
Stop on	Last shot		
Penalties	As per current edition of rules		
Safety angles	L/R		
Setup notes	Pendling targets are not moving.		




CoF	Comstock - Medium	Points	80 p
Targets	7 paper, 2 popper, 2 no-shoot, Total 9 targets	Min rounds	16
Firearm	Mini Rifle	Match-%	8.42%
Procedure	Shoot all targets from place marked with same colour as targets a	nd behind faultline.	
Starting position	Standing behind barrel, muzzle must touching barrel		
Firearm ready condition	Option 1		
Start on	Audible signal		
Stop on	Last shot		
Penalties	As per current edition of rules		
Safety angles	L/R		
Setup notes	Popper 1 activate t1 (swinger) and popper 2 activate t2 (swinger)		




CoF	Comstock - Medium	Points	60 p
Targets	6 paper, 2 no-shoot, Total 6 targets	Min rounds	12
Firearm	Mini Rifle	Match-%	6.32%
Procedure	Shoot all targets from place marked with same colour as the target	ts	
Starting position	Standing anywhere behind the faultline		
Firearm ready condition	Option 1		
Start on	Audible signal		
Stop on	Last shot		
Penalties	As per current edition of rules		
Safety angles	L/R		
Setup notes	Swingers stand still.		




CoF	Comstock - Short	Points	50 p
			-
Targets	2 paper, 2 popper, 4 plates, Total 8 targets	Min rounds	10
Firearm	Mini Rifle	Match-%	5.26%
Procedure	Shoot all targets from within fault lines (door opening)		
Starting position	Standing		
Firearm ready condition	Option 1		
Start on	Audible signal		
Stop on	Last shot		
Penalties	As per current edition of rules		
Safety angles	L/R		
Setup notes	P1 activates t1(bobber) p2 activates t2 (bobber)		



CoF	Comstock - Medium	Points	100 p
Targets	8 paper, 4 plates, 2 no-shoot, Total 12 targets	Min rounds	20
Firearm	Mini Rifle	Match-%	10.53%
Procedure	Shoot all targets from within fault lines and from place marked with	n same colour as tar	gets
Starting position	Standing anywhere behind the faultline		
Firearm ready condition	Option 2		
Start on	Audible signal		
Stop on	Last shot		
Penalties	As per current edition of rules		
Safety angles	L/R		
Setup notes	Bobber stand still		




CoF	Comstock - Medium	Points	100 p	
Targets	6 paper, 8 plates, 2 no-shoot, Total 14 targets	Min rounds	20	
Firearm	Mini Rifle	Match-%	10.53%	
Procedure	Shoot all targets from behind faultline. Steel targets must be shot f	rom place marked w	vith same colour	
Starting position	Standing anywhere			
Firearm ready condition	Option 3			
Start on	Audible signal			
Stop on	Last shot	Last shot		
Penalties	As per current edition of rules			
Safety angles	L/R			
Setup notes	Pendling targets stand still			




CoF	Comstock - Long	Points	110 p
Targets	7 paper, 8 plates, 3 no-shoot, Total 15 targets	Min rounds	22
Firearm	Mini Rifle	Match-%	11.58%
Procedure	Shoot all targets from hatch with the same colour as the targets.		
Starting position	Anywhere		
Firearm ready condition	Option 1		
Start on	Audible signal		
Stop on	Last shot		
Penalties	As per current edition of rules		
Safety angles	L/R		


Setup notes Pendling targets standstill




CoF	Comstock - Short	Points	50 p
Targets	10 paper, 4 no-shoot, Total 10 targets	Min rounds	10
Firearm	Mini Rifle	Match-%	5.26%
Procedure	Shoot all targets from within fault lines.		
Starting position	Standing anywhere		
Firearm ready condition	Option 1		
Start on	Audible signal		
Stop on	Last shot		
Penalties	As per current edition of rules		
Safety angles	L/R		
Setup notes	Swingers stand still		



CoF	Comstock - Medium	Points	70 p
			-
Targets	6 paper, 2 popper, 2 no-shoot, Total 8 targets	Min rounds	14
Firearm	Mini Rifle	Match-%	7.37%
Procedure	Shoot all targets from within fault lines with same colour as targets	3	
Starting position	Standing with heels touching blue mark		
Firearm ready condition	Option 3		
Start on	Audible signal		
Stop on	Last shot		
Penalties	As per current edition of rules		
Safety angles	L/R		
Setup notes	P1 activates t1 swinger and p2 activates t2 swinger		



CoF	Comstock - Medium	Points	100 p
Targets	8 paper, 4 plates, Total 12 targets	Min rounds	20
Firearm	Mini Rifle	Match-%	10.53%
Procedure	Shoot all targets from within fault lines.		
Starting position	Standing with heels touching red mark		
Firearm ready condition	Option 3		
Start on	Audible signal		
Stop on	Last shot		
Penalties	As per current edition of rules		
Safety angles	L/R		
Setup notes	Bobber stand still		



CoF	Comstock - Medium	Points	90 p
Targets	8 paper, 2 popper, 2 no-shoot, Total 10 targets	Min rounds	18
Firearm	Mini Rifle	Match-%	9.47%
Procedure	Shoot all targets from within fault lines and from place marked with	n same colour as tar	gets
Starting position	Anywhere		
Firearm ready condition	Option 1		
Start on	Audible signal		
Stop on	Last shot		
Penalties	As per current edition of rules		
Safety angles	L/R		
Setup notes	P1 activates t1 bobber and p2 activates t2 bobber		